

David Spreitzer, Borealis AG 05/2018



Keep Discovering



Borealis at a glance






billion
sales revenue
in 2016
(>EUR 8.8 billion
with Borouge)









Production and sales of polyolefins, base chemicals and fertilizers





Borealis provides pioneering solutions in three business areas







Polyolefins

Borealis works closely with its customers and industry partners to provide innovative and value-creating plastics solutions that increase end-product safety, reduce weight, lower costs and enable integration of parts.

Base Chemicals

Borealis continues to develop its profitable Base Chemicals business building on unique feedstock technology, logistics and integration strengths.

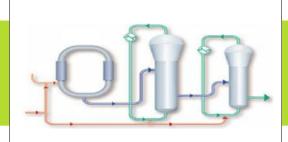
Fertilizers

Borealis is a leading fertilizer company in Europe with strong ambitions for further growth in selected markets worldwide.

Borealis supplies fertilizers and technical nitrogen products via its Borealis L.A.T distribution network.



The plastic value chain



The polymerisation process

Polymerisation is a chemical reaction caused by a catalyst. Borealis produces PE and PP at its polymerisation plants across Europe and with its JV partner Borouge in the Middle East.



Polyethylene, polypropylene and compounding

Borealis PE and PP polymers are designed for specific applications and are delivered to customers in the plastics converting industry, usually as 2-to-3-millimetre particles.



Plastic solutions

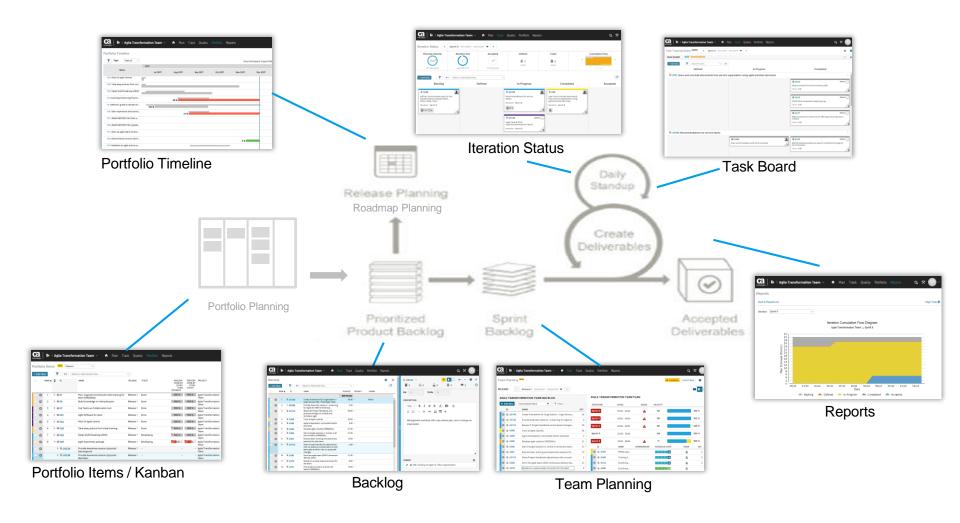
Borealis' customers melt Borealis PP and PE and process them into the plastic products for everyday use (e.g. packages, bags, film rope).



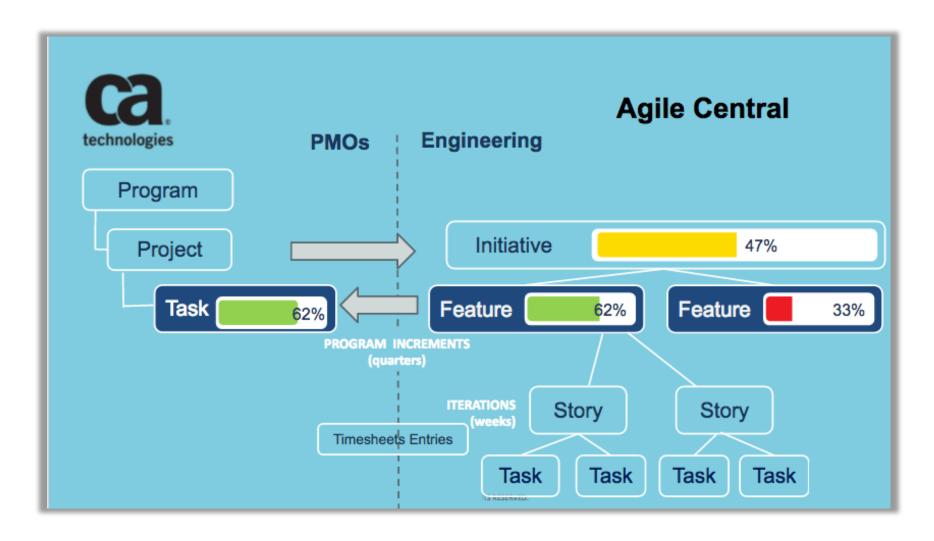
CA Agile Central Demo



Scrum ceremonies in CA Agile Central

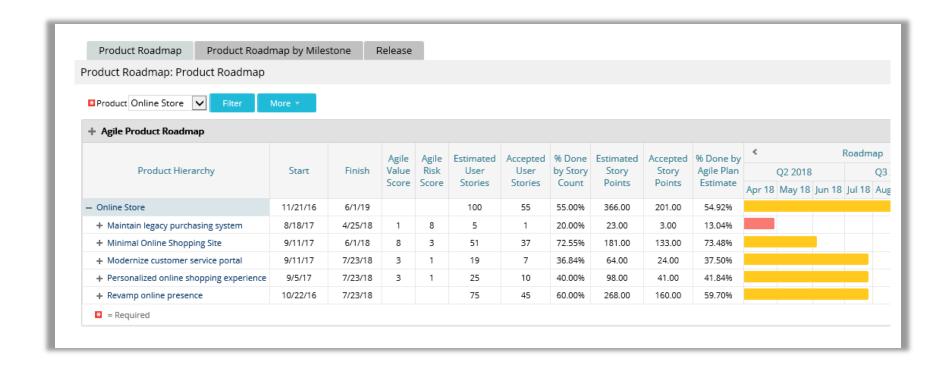


CA PPM Integration

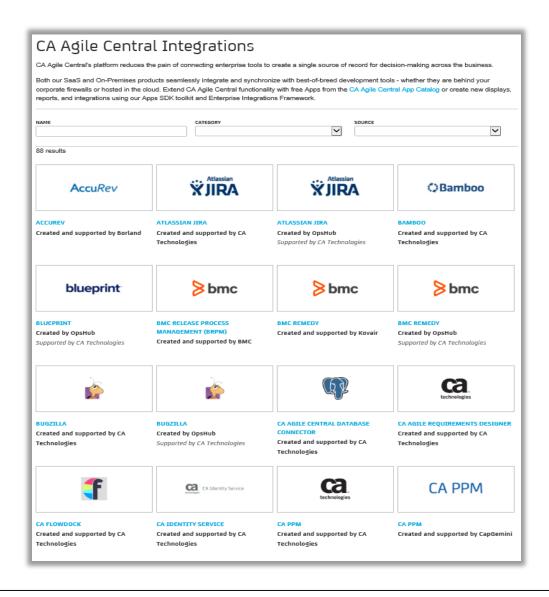




CA PPM Portlets



88 Third Party Integrations



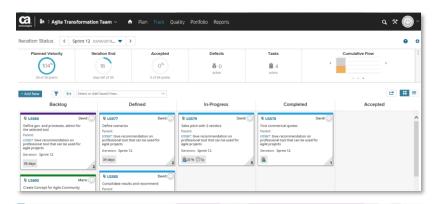


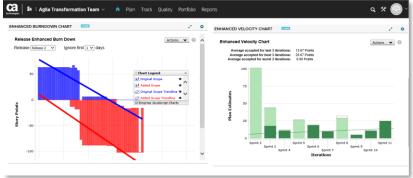
Tool Evaluation



Overview of the tools – for complex projects

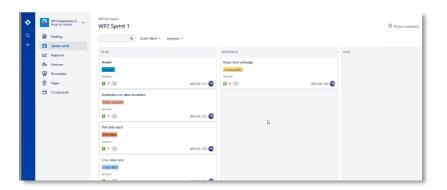
CA Agile Central





- Fully Integrated in Clarity (portfolio, analytics, resources) Complete functionality for professional projects
 - High costs (list prices to be negotiated)
- Complicated (feature-rich) interface difficult in the beginning

JIRA Software





- User friendliness, simple interface Complete functionality (with additional addons)
 - Integration with Clarity either to be developed or higher (manual) reporting efforts
 - Some IT-heavy terminology used, e.g. 'versions' instead of 'release', 'issues' instead of 'items'

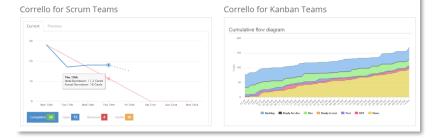


Overview of the tools – for simple projects

Trello



Corrello gives you the high level view Trello is missing



User friendliness, simple interface

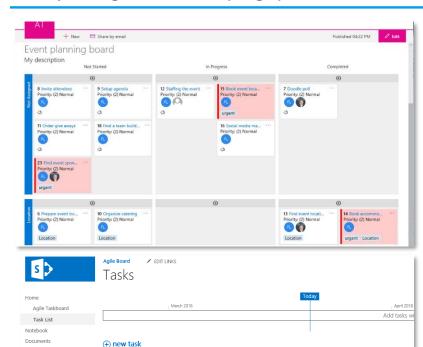
Big user base, growing number of plugins

Basic/medium functionality (e.g. no proper iteration planning?)



No reports (only available via a plugin getcorrello.com)

Sharepoint Agile Taskboard (Plugin)



Integrated in Sharepoint (everybody can use it, for the majority of projects Sharepoint sites exist for documents)

Find an item

Due Date Assigned To

Story Point Estimate

No additional user admin efforts

All Tasks Calendar Completed ...

Count= 4

Site contents

Basic/medium functionality (e.g. swim-lanes exist to separate iterations or features/epics)

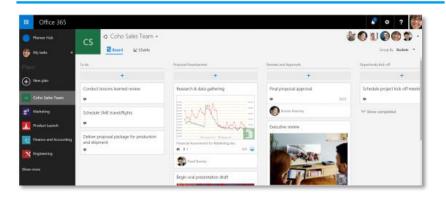
Backlog prioritization missing- needs to be implemented

No agile reports (but Sharepoint task statistics)



Overview of the tools – for free

MS Planner

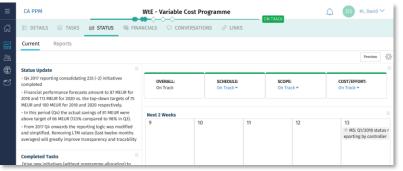




- Integrated in Teams (everybody can use it) No additional user admin efforts
- Very basic functionality, limited customizing No agile reports (e.g. burn-down chart), just task stats

CA Clarity Taskboard





- Fully Integrated in Clarity (portfolio, analytics, resources) No additional user admin efforts
- Very basic functionality, limited customizing No agile reports (e.g. burn-down chart), just task stats



Overview of scoring (1)

			Unweighted Score					
#	Criteria	Must/ Could/ Should	CA Agile Central	JIRA	Trello	MS Planner	Sharepoint Agile Task Board	Clarity Taskboard
1	Core agile capabilities and usability (product "level")		3,88	3,88	2,63	2,13	1,75	2,25
2	Integrated agile delivery (and portfolio management)		2,86	2,57	2,71	3,07	2,43	2,29
3	Team collaboration in context		3,67	3,67	3,67	2,67	2,33	2,67
4	Analytics and Lifecycle traceability		4,00	4,00	1,25	1,13	1,50	1,50
5	Adaptability and flexibility		3,25	4,00	4,00	1,50	2,25	1,75
6	Agility at scale		4,00	4,00	1,33	2,00	2,00	2,00
					·		· ·	
	TOTAL (points or % out of 100)		21,65	22,11	15,59	12,49	12,26	12,45
1	Core agile capabilities and usability (product "level")		3,88	3,88	2,63	2,13	1,75	2,25
1.1	Agile planning features are supported and user-friendly							
	(Maximum score if collecting work items by project/product,							
	planning work into individually defined release and iterations					_		
	is possible)		4	4	3	2	2	2
1.2	Agile tracking features are supported and user-friendly							
	(Maximum score if status and progress tracking by				0	_	0	2
1.3	project/product, release and iteration is provided)		4	4	2	2	2	3
1.3	Managing and prioritizing product backlogs is possible and user-friendly		4	4	4	2	1	3
1.4	Creating hierarchies is supported, customizable and user-		4	4	4	2	'	3
1.4	friendly (e.g. themes -> epics/features -> user stories ->							
	tasks)		4	3	1	1	2	1
1.5	Agile estimating is supported and user-friendly.		,					
	(Maximum score if voting (planning poker) is supported,							
	good score if is grouping user stories of similar size							
	possible to support relative estimating)		3	4	3	1	1	2
1.6	Work items are easy to find and to update (to update user							
	stories, tasks, impediments, iterations, releases and							
	retrospectives) (e.g. filer/search - "my work")		4	4	3	4	3	2
1.7	Provides sophisticated features that save manual work							
	(give examples, e.g. splitting user stories,)		4	4	1	1	1	1
1.8	Help on core capabilities/features available							
	(tutorials, videos,)		4	4	4	4	2	4



Overview of scoring (2)

#	Criteria	Must/ Could/ Should	Unweighted Score						
			CA Agile Central	JIRA	Trello	MS Planner	Sharepoint Agile Task Board	Clarity Taskboard	
1	Core agile capabilities and usability (product "level")		3,88	3,88	2,63	2,13	1,75	2,25	
2	Integrated agile delivery (and portfolio management)		2,86	2,57	2,71	3,07	2,43	2,29	
3	Team collaboration in context		3,67	3,67	3,67	2,67	2,33	2,67	
4	Analytics and Lifecycle traceability		4,00	4,00	1,25	1,13	1,50	1,50	
5	Adaptability and flexibility		3,25	4,00	4,00	1,50	2,25	1,75	
6	Agility at scale		4,00	4,00	1,33	2,00	2,00	2,00	
	TOTAL (points or % out of 100)		21,65	22,11	15,59	12,49	12,26	12,45	
2	Integrated agile delivery (and portfolio management)		2,86	2,57	2,71	3,07	2,43	2,29	
2.1	Integrates with PM and PPM environment (CA Clarity)		4	2	1	2	2	4	
2.2	Provides open services (API) to integrate with								
	complementary agile tooling		4	4	3	4	1	1	
2.3	Integrates with Borealis IT (development) tool								
	(Test and Build tools, like GitHub, ATT,)		4	4	3	1	1	1	
2.4	Integrates with Borealis Sharepoint or other								
	Communication tools (Teams,)	С	2	2	3	4	4	1	
2.5	Integrates with Borealis Authentication tools like LDAP,								
	SSO via MS Azure.								
	(Maximum points if SSO like MS Azure SSO, good if LDAP						,		
	can be connected)		3	3	3	4	4	3	
2.6	Offers mobile apps		1	1	4	4	1	2	
2.6	Borealis employees can be easily set up and administered								
	in the tool (activated/deactivated to optimize license demand)								
	(Maximum points if users can be imported e.g. via LDAP)		,	0			,	,	
			2	2	2	3	4	4	



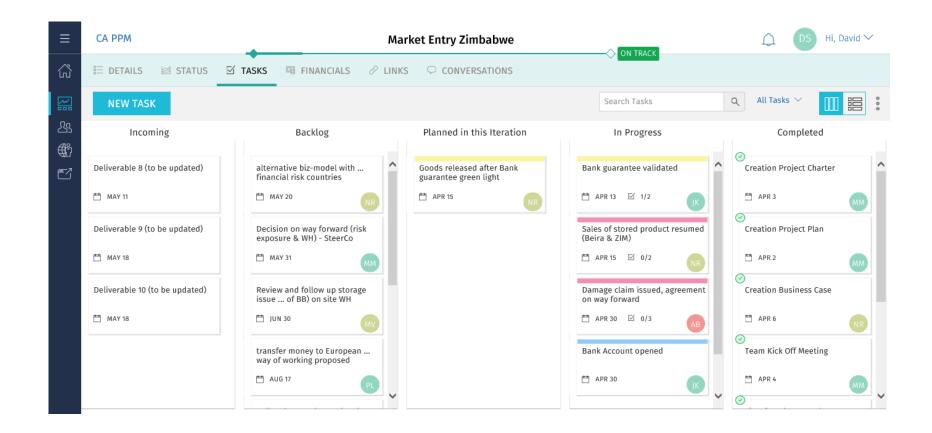
Overview of scoring (3)

	Criteria	Must/ Could/ Should	Unweighted Score						
#			CA Agile Central	JIRA	Trello	MS Planner	Sharepoint Agile Task Board	Clarity Taskboard	
1	Core agile capabilities and usability (product "level")		3,88	3,88	2,63	2,13	1,75	2,25	
2	Integrated agile delivery (and portfolio management)		2,86	2,57	2,71	3,07	2,43	2,29	
3	Team collaboration in context		3,67	3,67	3,67	2,67	2,33	2,67	
4	Analytics and Lifecycle traceability		4,00	4,00	1,25	1,13	1,50	1,50	
5	Adaptability and flexibility		3,25	4,00	4,00	1,50	2,25	1,75	
6	Agility at scale		4,00	4,00	1,33	2,00	2,00	2,00	
	TOTAL (points or % out of 100)		21,65	22,11	15,59	12,49	12,26	12,45	
3	Team collaboration in context		3,67	3,67	3,67	2,67	2,33	2,67	
3.1	Allows discussions and conversations to be embedded								
	into work items		4	4	4	2	1	4	
3.2	Allows all team members to subscribe to status changes								
	and comments on relevant work items		4	4	4	4	4	1	
3.3	Facilitates agile meetings through easy usability/handling								
	(drag & drop in Skype meetings and ready-to-move and								
	impediment/blockage function to highlight the team/product					_			
0.4	owner/facilitator action		3	3	3	2	2	3	
3.4									
3.5	1.16. 117. 1.4. 177.		4.00		4.05	4.40	4.50	4.50	
4	Analytics and Lifecycle traceability		4,00	4,00	1,25	1,13	1,50	1,50	
4.1	Provides customizable dashboards and reports (to track								
	burn down, burn up and velocity and give you flexibility in		1 , 1	4	2	_	4	4	
4.2	reporting your metrics)		4	4	2	2	1	1	
4.2	Supports cross-project trend analysis (Scaling)	-	4	4	1	1	Т	1	
4.3	Includes multiple traceability options (such as parent-child, depends-on, blocks, resolves, related and affects), can								
	create traceability reports and dashboard widgets		4	4	1	1	2	4	
4.4	Tracks history of work items and artifacts for audit purposes	+	4	4	'	<u>'</u>		'	
4.4	Tracks mistory of work items and armacts for addit purposes		4	4	1	1	2	3	
_			_						



Business Project Example

...using a task board to manage iterations





Thank you

A project by Borealis AG. The ideas documented in this presentation are the sole property of Borealis AG, and are subject to current copyright laws. Unauthorized use, reproduction in whole or in part, as well as transmission to third parties is not permitted.

