CA Service Advisory Program

CA App Experience Analytics Process Document

April 2015




What is the CA Service Advisory Program?

- Beginning May 11, CA Technologies will begin communicating SaaS Service related advisories (Service Incident, Planned/ Emergency Maintenance and Service Releases/Upgrades information) leveraging Everbridge's Mass Notification
 Platform
- In order to receive these important communications, please
 follow the registration instructions in this presentation



Why Everbridge?

- Our customers want to consume information QUICKLY
- Our customers prefer receiving advisories via multiple channels (Email, Mobile App, Phone, SMS text)
- CA is partnering with Everbridge, a leader in the mass communication technology space
- CA has enabled Single Sign On from your CA account, so it's even easier to access and set your notification preferences





SaaS Service Advisories and Notification Channels

Service Advisory	Email	Mobile App	Work Phone	Work Cell	SMS Text
Service Incidents	✓	✓	✓	✓	✓
Planned Maintenance	✓	✓			
Emergency Maintenance	✓	✓			
Service Release/Upgrades	✓	✓			

Important information:

- 1. CA will use the above notification channels for the listed service advisories
- 2. Customer contacts must have relevant information for the appropriate channel to receive notifications
- 3. The system will try to reach customers regardless of time of day based on their channel preference set and per the above guidelines
- 4. <u>Depending on country/region, certain carrier networks may impose SMS text charges</u>



Registration Instructions for CA App Experience Analytics Customers

- 1 New Customer to CA Mobile App Security
- 2 Existing CA Mobile App Security Customer
- 3 CA Service Advisory Member Portal
- 4 Unsubscribe options from CA Service Advisory Program
- **5** Mobile App

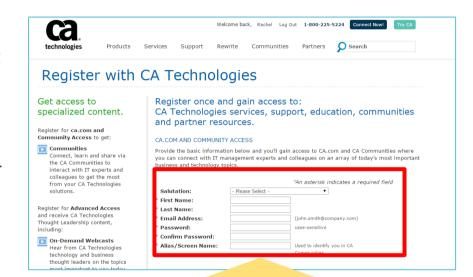




New Customer to CA App Experience Analytics

- New Customers will have their service and contacts provisioned by the designated Project Manager during the implementation phase both in the support tool as well as the CA Service Advisory Program
- Upon receiving confirmation from your designated Project Manager, the customer contact/s must register at CA Support Online -https://www.ca.com/us/register/createprofile.aspx to access the CA Service Advisory Member Portal to set preferences.
- This registration step will enable you to access CA Service Advisory Member Portal via Single Sign-On
- URLs:

To Open/Update a Support Case: http://support.ca.com/ To access Member Portal: http://memberportal.ca.com



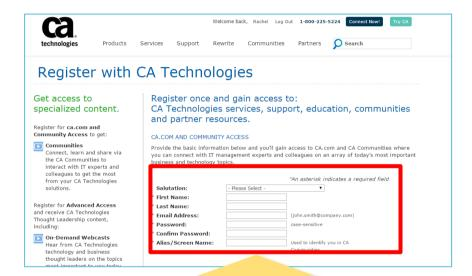
- Requires registration if not registered already
- This username and password will be used for Single Sign-On





Existing CA App Experience Analytics

- Customer contacts currently registered in and that have access to the CA support tool at support.ca.com, have been registered in the CA Service Advisory Program
- The Single Sign-On username and password will be the same entered when registering at ca.com
- The contact will continue to have the ability to open support cases at support.ca.com as well as receive service advisories
- Important URLs:
 - To Open/Update a Support Case: support.ca.com To access Member Portal:
 - http://memberportal.ca.com



- Requires registration if not registered already
 - This username and password will be used for Single Sign-On

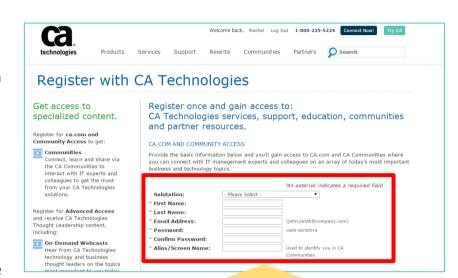




Existing CA App Experience Analytics Customer: Adding New Support Contacts

- Please contact your Designated Project Manager/open a support request/case with the contact information:
 - First name, Last name, email, Phone, Company and confirm enrollment into the CA Service Advisory Program to receive service advisories
 - These request will typically take up to 5 business days to complete
- After receiving confirmation of the contact enrollment, the contact will need to register at CA Support Online: https://www.ca.com/us/register/createprofile.aspx
- This registration step will enable the contact to access CA Service Advisory Member Portal via Single Sign-On
- The contact will now have the ability to open cases as well as receive service advisories
- Important URLs:

To Open/Update a Support Case: support.ca.com
To access Member Portal: http://memberportal.ca.com

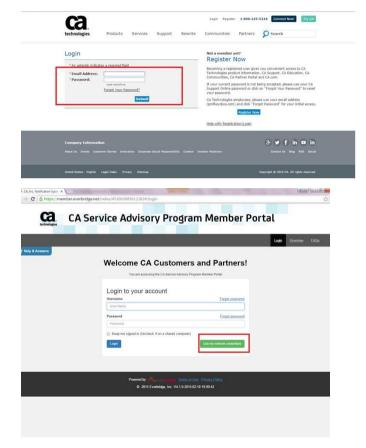


- Requires guest registration if not registered already
 This username and password will be used for Single Sign-On
- technologie



CA Service Advisory Member Portal

- Access CA Service Advisory Member Portal at: http://memberportal.ca.com
- You will be redirected to ca.com for your username and password that you used to register at ca.com
- Once authenticated, you will be redirected to the CA Service Advisory Member Portal that will allow the contact to set preferences/configure subscriptions
- All advisories are enabled and mandatory for all contacts
- Should you be logged out of the Member Portal, you can login by selecting the 'Use My Network Credentials' on the logout page or by typing the URL (http://memberportal.ca.com) in your browser



NOTE: IE 9 or 10; Firefox, Chrome or Safari (5.1.2) is recommended



4 Unsubscribe Options

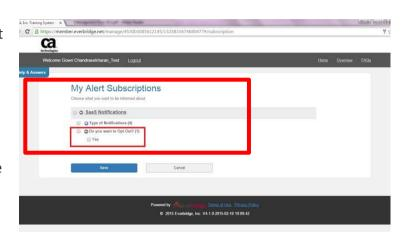
- Customers can unsubscribe from the CA Service Advisory Program at any time:
 - Unsubscribe URL: <u>https://support.ca.com/us/unsubscribe.html</u>

OR

 Login into the CA Service Advisory Program Member Portal: Select 'My Alert Subscriptions' -> Select 'Yes' to 'Unsubscribe from All Advisories'?

ALL future SaaS Service Advisories will exclude you

- Alternately, please contact your designated Project Manager or support with the contact information to be removed from the support tool and/or the CA Service Advisory Program.
 - Include First Name, Last Name, E-mail, Phone Number, Company details
- You will receive confirmation that the contact has been removed from the support tool and the CA Service Advisory Program within 5 © 2014 CA. ALL RIGHTS RESERVED.

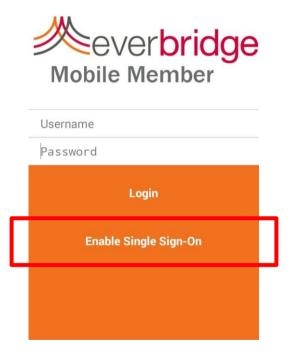






Mobile Member App

- We strongly recommend and encourage our customers to use the Everbridge's Member Mobile App to receive service advisories
- The Mobile App leverages push notifications (requires WiFi at a minimum) making it much more reliable and cost effective than SMS Text
- IOS and Android devices are supported
- From the mobile device browser, access CA Service
 Advisory Member Portal at http://memberportal.ca.com ->
 select My Profile -> select Edit-> Follow the link to
 download the app at the bottom of the page







Mobile Member App

Once the app is downloaded to the mobile device,
 select 'Enable Single Sign On' on the app login screen

 Enter the <u>Single Sign On key phrase</u> to register the device. The key phrase is case sensitive

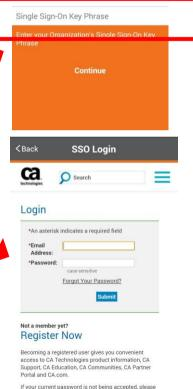
Please use this key phrase: CAMobile1

- You will be redirected to ca.com for the username and password used during the registration process at ca.com
- You will be logged into the Mobile Application where you can receive and view service advisories from CA
- Messages older than 7 days will be automatically
- ² deleted from the app

© 2014 CA. ALL RIGHTS RESERVED.

<Back Key Phrase





use your CA Support Online password or click on

Allow Push Notifications	0	
riority Notifications	Default >	
Non-Priority Notifications	Default >	
Notification Volume	>	
Manage My Profile	>	
Prefer Rich Text version		
rum on to view formatted emails old text, etc) without opening as		



FAQs

- What if I'm already registered with CA Support?
 - You can use your existing CA Support credential to access the CA Service Advisory
 Member Portal
- What if I forgot my password for ca.com?
 - If you need to reset your password, select 'Forgot Your Password?' at ca.com
- How do I Unsubscribe from the CA Service Advisory Program?
 - You can unsubscribe completely at http://memberportal.ca.com
 - You can alternately unsubscribe completely at https://support.ca.com/us/unsubscribe.html
 - You will be removed from the Everbridge platform within 72 Hrs and no longer receive any SaaS Service Advisory notifications from CA

FAQs

- Could customers use Distribution Lists to receive notifications?
 - While technically advisories can be sent to a distribution list, we do request customers to register individual contacts due to the different channels and delivery methods involved
- What is the Mobile App key phrase?
 - The key phrase is CAMobile1
- Do I need to also register as an Everbridge user in the CA Service Advisory Member Portal?
 - No, you should not register as an Everbridge user as that option is for customers who
 have deployed the service without Single Sign On.

FAQs

- What browsers are currently supported?
 - Internet Explorer (versions 9 & 10); Chrome; Firefox
 - Everbridge has limited support for IE 7 & 8 for the Member Portal and hence not recommended
- Mobile App and Android device logout resulting in 'Account already exists when the 'back' button is selected?
 - This is a known issue. If you have logged out and receiving this message, you can reboot your device and attempt to access to application. You should not be prompted to configure Single Sign On.
 - If you are in the process of logging out of the Mobile App on an Android device, then please select 'Done' and confirm that you want to exit by selecting 'OK'. The next login event will log you into the application without being prompted to configure Single Sign On.

Thank you

